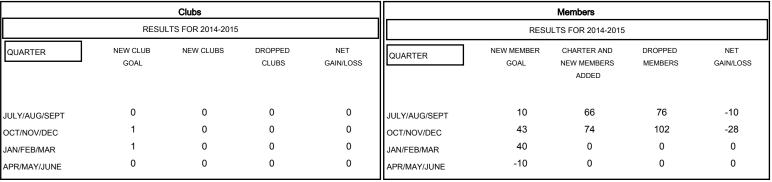


## MONTHLY MEMBERSHIP PROGRESS REPORT

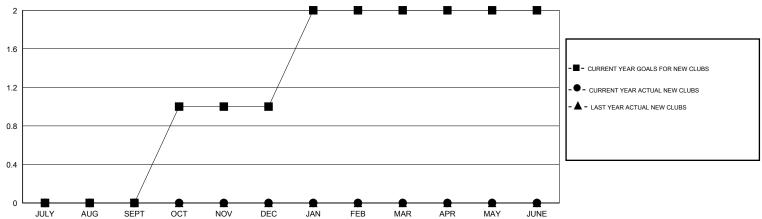
District 2 S3

Results as of: 11/30/2014

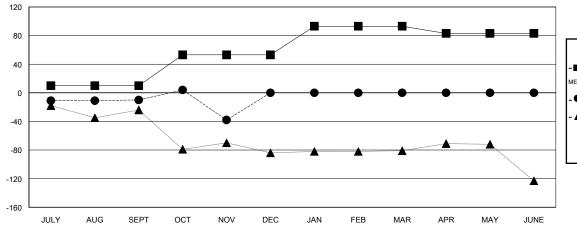
## GMT: HAL GRIFFIN LOCATION TEXAS GMT CA 1



## GOALS AND ACTUAL NEW CLUBS CUMULATIVE



## GOALS AND ACTUAL MEMBERS CUMULATIVE



-=-	CURRENT YEAR GOALS FOR NEW
мемв	ERS

- CURRENT YEAR ACTUAL MEMBERS

- ▲ - LAST YEAR ACTUAL MEMBERS

	DROPPED CLUBS: 0	
	DROPPED MEMBERS	
	DECEASED	14
ı	CLUB CANCELLED	0
ı	OTHER	164
ı	TOTAL	178

28 CLUBS OF 51 ADDED 1 OR MORE NEW MEMBERS	GENDER DISTRIBU  MALE  FEMALE	1,355 (69.34%) 599 (30.66%)	
CLICK HERE FOR HEALTH	FAMILY UNIT MEMBERS		328

HEAD OF HOUSEHOLD NON-HEAD OF HOUSEHOLD

162

166